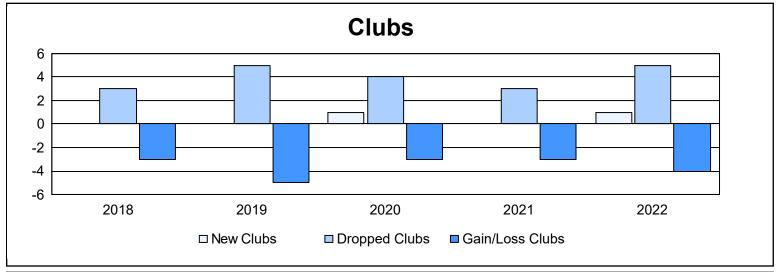
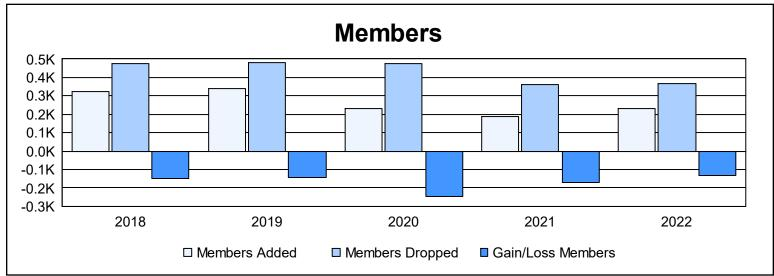
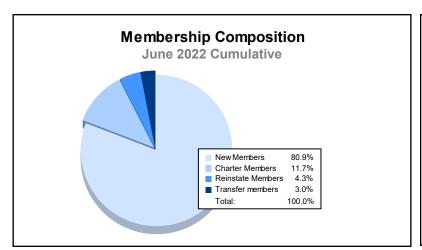
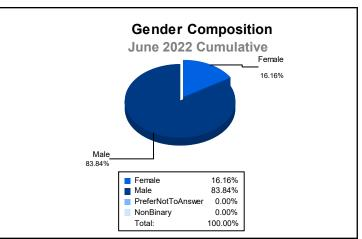
District 330 B As of June 2022 Cumulative

Year	New Clubs	Dropped Clubs	Gain/ Loss Clubs	New Members	Charter Members	Reinstate Members	Transfer Members	Total Member Added	Total Members Dropped	Gain/ Loss Members
2017-2018	0	3	-3	308	0	5	11	324	473	-149
2018-2019	0	5	-5	321	0	12	7	340	482	-142
2019-2020	1	4	-3	189	21	5	15	230	478	-248
2020-2021	0	3	-3	177	0	7	5	189	359	-170
2021-2022	1	5	-4	186	27	10	7	230	365	-135
Average	0	4	-4	236	10	8	9	263	431	-169









MBR0065 Page 2 of 2 10/11/2022 7:46:56AM